

CMP 58309-100-000

Read and keep these instructions for future reference.

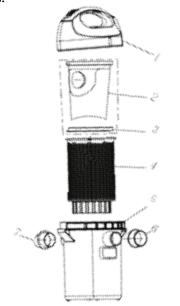
DESIGNED TO PRE-FILTER AND COLLECT SWIMMING POOL RUBBISH BEFORE IT GOES INTO SWIMMING POOL FILTER SYSTEM.

COMPONENTS

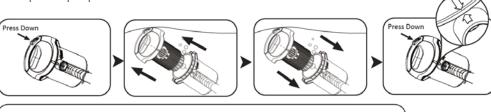
- 1. Cap
- 2. Filter bag (optional)
- 3. Filter bag support (optional)
- 4. Filter basket
- 5. Filter tank
- 6. Hose connector for Barracuda female-Female hose
- 7. Hose connector for Barracuda female-Male hose

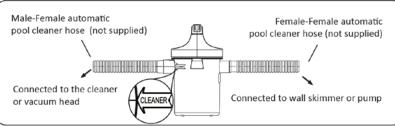
INSTALLATION INSTRUCTIONS:

- Close filter pump
- One end of female-female hose connected to the PUMP end, and the other end connected to wall skimmer or pump
- One end of female male hose connected to the CLEANER, and the other end connected to the cleaner or vacuum head
- Press the cap button to take out the basket with cap from filter tank
- 5. Fill the tank and hoses with full water
- 6. Insert the cap with filter basket into the filter tank
- 7. Open the pump to start to work









HOW TO CLEAN THE FILTER BASKET:

Clean the filter basket when the leaf canister is in the water.

- Stop the filter pump
- 2. Sink any rubbish down into the basket
- 3. Press the cap button to take out the basket with cap from the filter tank
- 4. Turn the filter basket in anti-clock direction to open the cap, then take out the filter basket to clean it
- 5. After cleaning, press the cap button to mount the cap back into the filter basket, then turn filter basket in clock-wise direction to lock the filter basket and cap with filter bank together

